**Fastening Products Group** 

# Zipper Catalogue



# Contents

# 1 - Corporate Information

YKK Philosophy	.1
YKK Group	
YKK India	
YKK India Sales Offices	.4
Certificates	. 5

# 2 - General Zipper Information

Counterfeiting	6
Structure of Zippers	
Kinds of Zippers and Sliders by Function	
Standards for Measuring Zipper Dimensions	9
Methods to Determine Zipper Strength	10
Zipper Problems and Countermeasures (Q&A)	11-12
Clever Uses of Zippers	13
How to Use Open-End Zippers	14
Methods of Sewing CONCEAL® Hidden Zipper	15
Standards in Textiles	16-18
Azo Dyes	19

# 3 - User's Guide

Explanation of YKK Coding System	20
Zipper Type	21
Zipper Function and Size	
Slider Function and Code	
YKK India Zipper Products Table	24
YKK Zipper Catalogue User's Guide	
4 - Metal Zippers	
5 - Coil Zippers	68-76
6 - Zippers for Luggage and Home Furnishing	77-80
7 - VISLON <sup>®</sup> Injection Molded Zippers	81-86
8 - Sliders for Pull-Tab Attachment	87



# **Corporate Information**

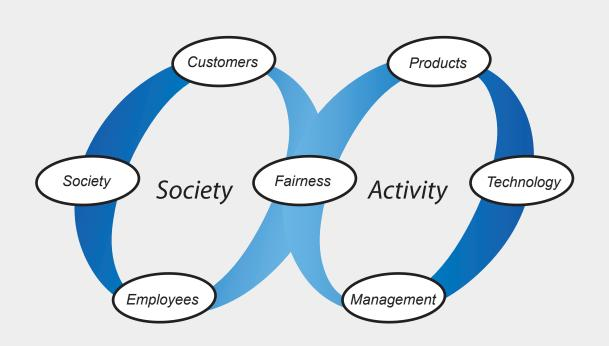


# YKK Philosophy

Since its establishment in 1934, the YKK Group has advocated the "Cycle of Goodness", the Group's philosophy conceived by YKK's founder Tadao Yoshida who said, "No one prospers unless he renders benefit to others."

The cycle, in other words the circulation of benefits, begins with innovative ideas and inventions that create value, which in turn leads to business expansion and then greater benefits for society. Through this cycle, companies prosper while contributing to the enrichment of all people. On August 1, 1994, Yoshida Kogyo K.K. became YKK Corporation under a new management structure and principle: "YKK Seeks Corporate Value of Higher Significance". This principle, an expression of the management's aspirations, complements the YKK spirit embodied in the "Cycle of Goodness".

To contribute to improved living standards and the prosperity of all people in the ever-changing global economy, YKK will seek corporate value of higher significance by pursuing innovative quality in relation to customers, employees, society, products, technology, management and fairness.



# YKK Seeks Corporate Value of Higher Significance

# **Cycle of Goodness**

"No one prospers unless he renders benefit to others"

1



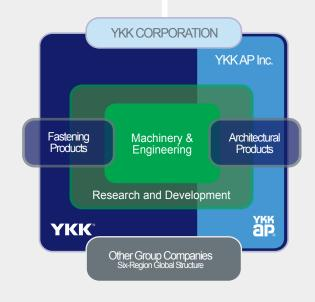
# YKK Group

The YKK Group management structure is global. Manufacturing is done by the Fastening Products and Architectural Products Business Groups, with support provided by the Machinery and Engineering Group. Worldwide Sales, Marketing, and Customer Services are handled by our six geographical block organizations.

The YKK Group currently does business in about 70 countries/regions worldwide. Its geographical management structure is divided into six blocks –

- 1) North and Central America;
- 2) South America;
- Europe, the Middle East, and Africa (EMEA);
- 4) East Asia ;
- 5) ASEAN countries, South Asia, and Oceania (ASAO); and
- 6) Japan.

This regional approach enables us to adapt to the characteristics of each region to further expand our businesses



### YKK GLOBAL NETWORK





# YKK India

YKK India Private Limited was incorporated in September 1995 and is a wholly owned subsidiary of YKK Corporation, Japan.

The Manufacturing facility is located in Bawal (HSIDC Investate Bawal, District Rewari, Haryana), which started production in March 1997 with Metallic & Non-Metallic Zippers. The product range consists of Polyester Coil (No.3 & 5), Hidden/Concealed (No.2 & 3), Vislon / Injection Molded (No.3 & 5) and Metal zippers (No.3, 5, 7 & 10). In Metal Zippers various finishes are available such as Aluminium, Golden Brass, Antique Brass, Antique Silver and Antique Copper. Now, this range of finishes expanded to Manganese, Black oxidized and Gun Metal also.

After expanding to 4 phases and with a dedicated Slider Assembly unit, the production capacity of many products has been increased to meet the Market demand timely.



YKK India caters to the large and spread out Indian market of Garment, Footwear and Luggage exporters, as well as manufacturers of Domestic Brands and Tailors through its network of 5 Branches and about 33 Dealers located in many cities across India.

Most of the YKK India products are Anti-Nickel (Nickel free), pass the needle detection (KENSIN<sup>®</sup>) and meet various standards such as CPSIA, REACH, EN/BS/DIN, Oeko-Tex etc. For further information consult YKK Representative.





# YKK India Sales Offices

### **Head Office & North Region**

Gurgaon Global Business Park Global Dushless Fark 3rd Floor, Tower-A Mehrauli-Gurgaon Road Gurgaon-122002 Haryana Ph: +91-0124-3924800 Fax: +91-0124-3924899 Infe @uthindia com info@ykkindia.com

YKK Bangladesh

### East Region Kolkata

Crescent Tower, 2nd Floor 229, A.J.C. Bose Road Kolkata-700020 West Bengal Ph: +91-033-22901070/22901071 Fax: +91-033-22901072

# West Region

Mumbai Navkar Chambers, Unit A- 302&303 Andheri-Kurla Road, Andheri [East]

Mumbai-400059 Maharashtra Ph: +91-022-28519261/62/63 Fax: +91-022-28519264

### South Region

### Bengaluru

Casa Brigitta, 2nd Floor No.10, Brunton Road Bengaluru-560025 Karnataka Ph: +91-080-41794500 Fax: +91-080-41123024/25

**Tirupur** 64/27, Narayansamy Nagar 1st Street, Amarjothi Gardens Kangayam Road Tirupur–641604, Tamilnadu Ph: +91-0421-4250036/4250037 Fax: +91-0421-4250038

Chennai

YKK Lanka

3rd Floor, 'Shreshta-Pinnacle' 39, Oliver Road, Mylapore Chennai-600004 Tamilnadu Ph: +91-044-42991100 Fax: +91-044-42991111



# Certificates

### ISO 9001

ISO 9001:2008 Quality Management System Certificate for Manufacturing, Marketing & Sales of Metallic, Non-Metallic Zip fasteners & Its components





### ISO 14001

ISO 14001:2009 Environment Management System Certificate for Manufacturing, Marketing & Sales of Metallic, Non-Metallic Zip fasteners & Its components

### **OHSAS 18001**

BS OHSAS 18001:2007 Occupational Health & Safety Certificate for Manufacturing Units as well as Marketing & Sales offices





### **ISO 27001**

ISO 27001:2005 for the Information Security Management system at Manufacturing Units as well as Marketing & Sales offices

### **OEKO-TEX**

Issued for Non-Existence of Harmful substances in YKK Products. For further information refer to "Standards in Textiles" section of this catalogue.





# **General Zipper Information**



# Counterfeiting



### Genuine YKK parts make a Big Difference!

Counterfeit YKK zippers are flooding the world market and undermining consumer confidence in your products. While counterfeits imitate YKK zippers in appearance, they don't compare to the quality of genuine YKK.

Protect your products and brands by insisting on genuine YKK zippers. By helping you identify suspect zippers, YKK and your global sourcing team can work together to avoid future problems and maintain the highest standard of quality. Protect your brand. Always insist on genuine YKK!

### YKK's policy

It is the social responsibility of YKK Corporation to maintain and enhance its reputation and brand value for its customers who use YKK® zippers through their belief in YKK's brand. Therefore, YKK will resolutely wipe out and remove counterfeits.

Counterfeits might imitate the appearance of genuine YKK products, but they can never match the high quality. YKK® zippers fasten not only materials, but also our customers - and yours - through trust in the quality of genuine YKK fasteners. We are determined to stop counterfeiting of YKK products, and thus protect customers like you and your brands from the great harm caused by counterfeits. We are continuing to adopt policies and measures against counterfeits that infringe upon our registered YKK trademarks.

### **Counterfeit Measures by YKK in History**

YKK began working with intellectual property issues in 1956. Since the late 70's, we have worked with counterfeit measures focusing on Hong Kong, Taiwan and China. However, along with the growth of the Chinese sewing industry in the 90's, the focus on China has also been intensified. In addition, within the global market, counterfeit measures in a single country or in specific areas do not solve these issues. We must also collaborate with the customers who import the garments.

In 1991, we established a Counterfeit Committee and began to actively promote counterfeit measures.








Zippers can be divided into three major parts: the tape, the elements and the slider.

The teeth, also known as elements, are the parts on each side of a zipper that mesh, or engage with each other when passed through the slider. When the left and the right side teeth are engaged they are called chain.

Elements

Tape

The tape is manufactured exclusively for zippers. It is usually made of polyester, but depending on use, synthetic fiber tape, vinyl tape, and cotton tape are also available.





Kinds of Zippers and	Slider by Function	
Closed-End Open-End	Two-Way O-Type X-Type Two- Separator Two-Way	-Way Loop Top Open
	BASIC SLIDERS	
Non-Lock Slider The pull-tab does not lock at any position of the body. No locking mechanism.	Automatic Slider The lock automatically locks when no force is placed on the tab-pull.	Semi-Automatic Slider When the pull-tab is lowered, it locks. When the pull-tab is raised, it unlocks. DS
Jeans Slider	Pin Lock Slider	Integrated Slider
Semi-Automatic slider for jeans.	Pins on the pull-tab work on the elements and lock.	Integrated molding of zipper body and pull-tab. (Non-Lock, Automatic)
Double Pull Opens or closes from either front or back. (Non-Lock, Automatic) DX/DW/DD	Reversible Slider The pull moves along a rotating rail. The zipper opens or closes from either front or back. (Automatic)	Plastic Slider Locks are made of metal. (Non-Lock, Automatic) TA/TX



# Standards for Measuring Zipper Dimensions

When the order is being placed, YKK considers the value (A), as the zipper length.

Zipper Type	Zipper Length Length (A)	Top Extension Length (B)		Bottom Extension Length (C)
Closed-end zipper	From the top end of the slider to the tip of the bottom stop	From the top stop to the tip of notches of the cut end	н В-1 на станования и на станов На станования и на станования и	From the bottom stop to the tip of notches of the cut end
Open-end zipper	From the top end of the slider to tip of the box	From the top stop to the cut end		
Zipper with double sliders (arranged in bottom to bottom relation)	From the top end of one slider to the top end of the other slider	From the top stop to the tip of notches of the cut end	нв-Iнс-I	Same as the top tape extension end portion
Zipper with double sliders (arranged in head to head relation)	From the tip of one bottom stop to the tip of the other bottom stop	From the upper bottom stop to the tip of notches of the cut end		From the tip of the bottom stop to the tip of notches of the cut end
Two way separator	From the top end of the slider to the bottom end of the supplementary tape	From the top stop to the cut end	нв-I — А — — — — — — — — — — — — — — — — —	
Reversible slider	Rather than from the top end, measurement should be made from the shoulder inlet portion of the slider	From the top stop to the cut end	нв н н — А — — — — — — — — — — — — — — — —	

## Dimension Tolerance and ways of measuring

When measuring a zipper, completely close it. The indicated zipper dimension has the specified tolerance as given here.

Product Dimension	Maximum Tolerance
≤ 300 mm	± 5 mm
300 mm < A ≤ 600 mm	± 10 mm
600 mm < A ≤ 1200 mm	± 15 mm
1200 mm <	± 2.0%

(as per JIS-S3015)

\*Maximum Tolerance for Metal Zipper and Vislon Zippers vary.

\*For special products or products with special conditions affecting the dimensions, the specified tolerance may not apply.



# Methods to Determine Zipper Strength

Zippers which are produced by YKK, meet the required test methods that are determined by national and international zipper standards. There are various methods to evaluate zipper strength. The basic strength can be determined based on the result of the following inspection methods, from which all around strength appropriate for respective uses can be judged. Tests are applied by the CRE (Constant rate of extension) type tester.

### Lateral Chain Strength

An unzipped test specimen is placed 3 mm away from the chain on each side parallel to the jaws of the testing machine. Jaws are allowed to separate at a constant speed and the maximum force when breakage occurs is recorded.

### (Top Stop Holding Strength

Top stop of a specimen zipper (approximately 110 mm in length) is fully closed. The distance between the jaws is adjusted to 76 mm and then a suitable fixture pulls the slider in the direction of the separation of the jaws. The maximum force when the slider or puller comes away from the chain is recorded.

### Bottom Stop Holding Strength

The slider or puller of an approximately 80 cm zipper sample is fully unzipped and the tapes are marked 38 mm away from top of the bottom stop. The zipper specimen is fixed to the middle of jaws, which are 76 mm away from each other. The slider is pulled at a constant speed until the slider breaks away from the chain, the maximum force is recorded.



mmmmmm

### Lateral Box Strength

This test is applied to a 50 mm sample. The open part is fixed to the tensile tester so that the end of the last element falls into line with the clamp edge and the tensile strength can be measured.

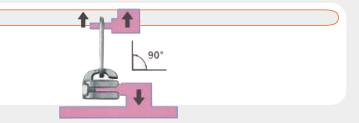
### Slider Lock Srength

Tapes on both sides of a half unzipped zipper sample is marked 38 mm from the bottom of the slider and placed in the middle of the jaws, which are 76 mm apart. The jaws are separated at a constant speed and maximum force at the failure of the lock system is recorded.

### Puller Attachment

A slider sample is fixed with a special fixture to the bottom jaw and the puller is fixed at a 0, 45,90 (generally used) or 135 degree angle to the top jaw. The jaws are then separated at a constant speed and the maximum force at disassembly is noted.





\*Tensile tester: Tensile velocity is 300mm/min.



# Zipper Problems and Countermeasures (Q&A)

SELECTION OF ZIPPERS ACCORDING TO MATERIALS AND USAGE
WASHING TREATMENT
MIGRATION
DISCOLOURATION
STAIN
ANTINICKEL
FORM-FIXING TREATMENT
SEWING
OTHERS
BIO-TREATMENT

### Selection of zippers according to materials and usage

- Q: When the No. 3 zipper was used for heavy fabrics over 12 ounces, the fabric or pull-tab broke.
- A: Use No. 4 or higher zippers for heavier fabrics. (Use No. 3 for thin fabrics)
- Q: The notch lock slider (shoulder stop) dropped when it was used for the front of an outer garment.
- A: Use an automatic slider that locks automatically for the front of a garment. (the CA slider and the ZA slider give variety to pull-tabs)
- $\check{Q}$ : A slider slipped off the top stop of the VISLON<sup>®</sup> open-end zipper used for an outer garment.
- A: 1. Wash the garment with the zipper closed.
  - 2. Specify "NEWKOB2", a special item for preventing sliders from slipping off.
- Q : If the pinlock (DP) slider is used for a pocket, there is a danger of injury from projecting parts.
- A : Avoid using the pinlock slider. Use the DA type (automatic) slider or the DF type (non-lock) slider.

### Washing treatment

Q : Discolouration or abrasion of zippers occurred after various washing processes. The tape weakened and tore because of the chemicals in the wash.

- A: 1. Use the YG type (No. 3 No. 5), which is relatively resistant to washing processes.
- 2. Rinse thoroughly to ensure acids do not remain on the zipper after washing.
- 3. Test beforehand because the washing process and the chemicals can have unexpected effects.
- Q : A slider broke when the DA slider was used for an article given washing treatment.

A: 1. If washing treatment is given with the zipper open, the slider can be hooked and broken in the tumbler. Wash with the zipper closed.

- 2. Use the GS slider (semi-automatic).
- Q : Zipper elements become dark after washing process.
- A : Possibilities, which cause the problem:

1. Reducing the process period by trying to increase the efficiency in between high temperature and low pH in order to save time.

- 2. Leaving the product wet for a long time during this process.
- 3. Dyestuff remaining on the product and its reaction possibility with the metal ions.
- 4. Direct surface contact because of the zipper's being open during the process.
- 5. High temperature, period and chemical concentration.
- 6. Not to do enough washing at the end of the process.
- 7. Not to do drying immediately and leaving the product wet.

### Migration

Q : Migration occurred and stained the article because the zipper tape dye reacted to the plasticiser, adhesives or oily chemicals in vinyl chloride, synthetic leather or the plastic-coated cloth.

A : Insert paper between articles. Also store carefully.

### Discolouration

Q: The elements of the zippers (N, G, B) became black and adhered to the cloth, as the elements were made of copper alloy.

A : Because of the properties of copper, copper alloy goes black when oxidised. Do not seal articles in polyethylene bags or corrugated cardboard boxes and store products away from moisture. Use EXCELLA<sup>®</sup> individually finished element zipper or EVERBRIGHT Gross-polished zipper which are resistant to discolouration, because each of their elements is surface treated.



# Zipper Problems and Countermeasures (Q&A)

### Discolouration

Q : When zippers were stored in bundles held together with rubber bands, the area under the rubber band discoloured.

A : Avoid using rubber bands to store zippers for prolonged periods.

### Stain

Q : When a brown or black dyed zipper was used, the portion of the cloth coming in contact with the zipper was stained.

A : When an acid substance or an oxidiser remains in the cloth or in materials after dyeing or finishing, the cloth coming in contact with the zipper may stain due to chemical changes. Use only cloth and materials that have been thoroughly washed after treatment.

Q : Paraffin melted when the heat of an iron reached the cloth and staining occurred.

A : Elements of zippers are finished with paraffin to facilitate sliding. When ironing, place paper or cloth on the part coming in contact with the zipper.

### **Anti Nickel**

Q : A zipper made of or coated with nickel caused an allergic reaction on direct contact with the skin.

A: When a silver coloured metal zipper is required, choose a new anti-nickel, dull silver or aluminium zipper.

### **Form-Fixing Treatment**

Q: When form-fixing treatment such as VP processing was given, the zipper discoloured or corroded.

A :When applying VP treatment, use items that are relatively resistant to corrosion. For SSP or double action (as well as for VP processing), please test beforehand.

### Sewing

Q : Wounded the skin caused by a needle sticking into the top stop.

- A: When sewing, do not insert a needle into the metal parts of a zipper. This can break the needle.
- Q: When opening or closing a zipper, the slider caught the fabric.

A : When sewing a zipper on an article, secure enough width for the slider to move. Check that the slider works smoothly.

- Q: When sewing with a lock sewing machine, the warp of the zipper tape was cut and the zipper frayed.
- A: As the zipper tape is made of woven fabric, do not cut the warp to avoid fraying.

### Others

Q : Points to be noted when using zippers in babywear.

A: Special zippers, such as zippers with plastic tops and bottom stops, are offered for babywear. Please consult YKK Representative.

- Q : The slider caught the fabric, and the fabric tore or the zipper got stuck.
- A : Pull back the slider to the original point as if removing a resisting object.

\*Do not use excessive strength. Ease up the zipper gently as the pull-tab can break.

- Q : The slider was broken by excessive ironing pressure when a garment was sent to the cleaners.
- A: YKK requests the laundry industry not to iron close to the slider.
- Q: Elements of a zipper melted while ironing because the garment was pressed without a cloth over the zipper.
- A: When pressing, check the heat resistance of the zipper, then place cloth over the zipper.

### **Bio-treatment**

Q : Zippers do not work smoothly after bio-treatment.

A : Depending on the chemicals used in the bio-treatment, the zipper can corrode. Be sure to test the zipper beforehand.

Q: When chemical is used in order to prevent cloth's getting wrinkled after washing, colour loss or decay occurs in zipper.

A : Please prefer resistant materials considering corrosion or be sure to test the zipper beforehand.

For further information, consult a YKK Representative.



# Clever Uses of Zippers

### Unsmooth opening and closing of a slider

The gearing of the elements can be damaged by forcing a slider that does not open or close smoothly. Apply paraffin to the front side and back of the elements and move the slider up and down several times until it works smoothly.

### Loss of elements

Trying to close the zipper of an overfilled bag will cause an excess load on the elements. This stress may cause the element to slip out from the tape. This is a fatal problem about a zipper, so the zipper should be closed only after bringing the two elements sides near each other so that the slider can move more easily.

### Slide caught in cloth

The slider may catch on thread or cloth when opened or closed. Attempting to free the slider by force will only worsen the problem. Pull the slider back, removing the trapped thread or cloth. When the slider bites deeply into the cloth, do not force back but work back gently. When sewing zippers on garments, take care to avoid the possibility of the zipper getting caught.

### Putting on or removing clothing

Clothing should be put on or taken off only after completely opening a zipper. When closing the zipper, the slider will move smoothly if the hook or the top button is fastened beforehand. If the slider is left midway, excessive stress is placed on the elements, buttom stop or the slider itself, and may cause damage. The same attention given to boots, gloves and accessories which have a zipper will keep problems in minimum.

### Proper ironing with appropriate heat depending on the material

Adopting the proper heat for the material being ironed is not limited to clothing but is also applicable to zippers. Zippers can be kept durable and beautiful by considering the material of which they are made and ironing with the proper heat. \*A zipper should always be closed, before ironing, the slider fixed in the proper position and the zipper covered with a piece of cloth regardless of what material it is. The pull-tab of the slider should never be ironed when erect or on the reverse side.

\*Elements or sliders may be altered by direct ironing.

### Suitable method of cleaning

A zipper should be closed and the slider fixed before cleaning. Left open, the tip of the stopper may damage the fabric or the tape may become stretched or may shrink. Strong alkaline detergants or chlorine bleaching agents used to remove oil or bad stains dissolve paraffin or oily film and must be used with care. If a zipper does not work smoothly after cleaning, apply paraffin and work the slider up and down several times until it works smoothly.















# How to Use Open-End Zippers

### **Open-end zipper**

### When closing

- 1. Pull down the slider so that it makes close contact with the retaining box.
- 2. Firmly insert the pin to the base of the retaining box.
- 3.Holding the pin with your right hand, pull up the slider with your left hand.

### When opening

- 1. Pull down the slider so that it makes close contact with the retaining box.
- 2. Remove the pin gently.



### Side open zipper

### When closing

- 1. Pull down the slider so that it makes close contact with the retaining box.
- 2. Insert the pin sideways into the hook part of the retaining box.
- 3. Move the slider into close contact with the pin and pull up the slider.

### When opening

- 1. Pull down the slider so that it makes close contact with the retaining box.
- 2. Remove the pin from the hook of the retaining box.



### Two way seperator

### When closing

- 1. Pull down the slider to the lower slider.
- 2. Firmly insert the pin into the base.
- 3. Pull up the slider.

### When opening

- 1. Pull down the slider to the lower slider.
- 2. Remove the pin gently.





### Top open zipper

- When closing
- 1. Pull down the slider so that it makes close contact with the retaining box.
- 2. Firmly insert the pin into the base.
- 3. Pull up the slider.

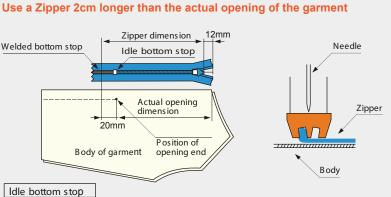
### When opening

- 1. If the slider is forced up further than the position shown in figure A, the zipper will open from the top as shown in figure B.
- 2. The top-open zipper also opens in the same way as the open-end zipper.





# Method of Sewing CONCEAL® Hidden Zipper



Industrial Type Metal Machine Guide/Sewing Foot for **Concealed Zippers** 

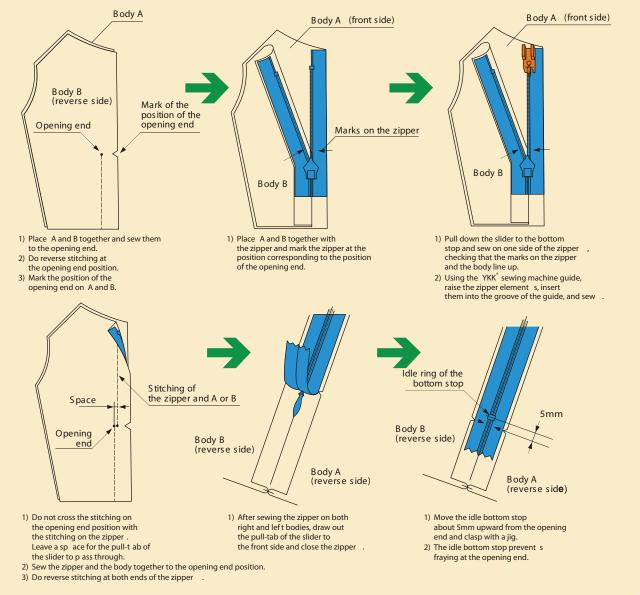


(Foot/Guide must be changed when it shows signs of wear due to contact with feed dog)

The idle bottom stop prevents the opening end from fraying.

Move the metal ring about 5mm upward from the opening end position and clasp with a jig. This prevents the thread from tearing when the slider is opened and closed.

### When the opening end is already sewed



10/10

15



# Standards in Textiles

### Anti-Nickel

### Nickel

Nickel is a material belonging to the group of heavy metals. The material, which is used in the production of zippers, buttons and similar textile accessories, is nowadays not the preferred choice because of the risks to human health.

Either pure or mixed, nickel might be preferred to make the accessory hard and bright.

### Harms to Consumer Health

Research results show that 2% of men and 10% of women are allergic to nickel. Accessories, which touch the skin directly and contain nickel, can cause rashes and itching. Besides countries that are members of EU, lots of other countries prohibit or restrict nickel-containing products.

YKK Products fulfill the International Standards related to Zipper quality, its safety & ecological aspects such as EN (European Norms), BS (British Standards) & DIN (German Standards).

### **EU Norms**

The importing of nickel-containing products to EU Countries has been restricted since 20th July 2000. In some countries, even prison sentence maybe applicable beginning in October 2001. Relevant to the issue, below standards are put into practice:

EN 1811	Reference test method for release of nickel from products intended to come into direct
	and prolonged contact with skin.
EN 12472	Method for the stimulation of wear and corrosion for the detection of nickel release
	from coated items.

Nickel releasing criteria for both standards is <0.5  $\mu$ g/C2/week. An Oeko-Tex granted product might not meet no. 94/27 EU directive (Nickel Restriction), because of the reason; suppliers should request an additional confirmation of fulfilment.

The above mentioned EN Standards adopted by UK/Germany also, by prefixing BS/DIN to EN Standards.

### **BS Standards**

The BSI is the UK's national standards organization. Its role is to produce & publish British standards & information products that promote & share best practice. BSI serves the interest of a wide range of Industry sectors as well as governments, consumers, employees & society overall, to make sure that BS British standards, EN European standards & ISO International standards are useful, relevant & authoritative.

### **BS EN Standards**

It is an European technical standard as adopted in the UK. BS EN standards often supersede pre-existent national technical standards BS (British Standards).

### **DIN Standards**

DIN (Deutsches Institute for Norming, a German Institute for standardization) is a German National Organization for standardization & is that country's ISO member body. DIN is a registered German Association headquartered in Berlin. There are currently around 30,000 DIN standards, covering nearly every field of technology.

### YKK's Solution: Anti Nickel

YKK developed Anti Nickel products, which are high technology goods and meet these standards.

### **Anti Nickel Information**

As the technology of Anti Nickel production specially differs, there are some points to be paid attention to. Especially, chemical washing and dyeing should not be applied to these products. As per Oeko-Tex Standards, Nickel limit is 1.00 ppm for Baby wear & Accessories and 4.00 ppm for other Textiles to prevent contamination that may affect the levels of Nickel.



# Standards in Textiles

### CPSC

### **CPSC (Consumer Product Safety Commission)**

The Consumer Product Safety Commission is an independent agency of the United States government formed in 1972 through the Consumer Product Safety Act [CPSA] to protect the public "against unreasonable risks of injuries & death associated with consumer products."

YKK follow the test methods for its products in compliance with CPSC regulations.

### **CPSIA**

### **CPSIA (Consumer Product Safety Improvement Act of 2008)**

Since the Consumer Product Safety Improvement Act (CPSIA) became law in 2008, YKK has been diligently working to ensure its products meet, and even exceed, all U.S. legal standards. To this end, YKK has been engaged in a global manufacturing initiative to limit further the lead content in most of its products. Most products will have no more than 90 ppm lead in either the surface coating or the substrate for orders received after Jan. 1, 2010. These levels are significantly less than the current lead level standards required under the CPSIA.

The CPSIA regulates the amount of lead content permitted in children's (12 years and under) products. YKK does not make children's products, but YKK items may be included in children's products by the manufacturer. The current CPSIA standard for lead in the substrate of a children's product is 300 ppm. Beginning August 2011, the limit for lead in the substrate of a children's product will drop further to 100 ppm unless the CPSC Commission determines that a limit of 100 ppm is not technologically feasible.

In order to meet its customers' global procurement demands, YKK has been effectively working to produce high quality products that stay ahead of CPSIA mandated lead limits. The company has been successful in lowering the lead content in the substrate of most of its products to 90 ppm well in advance of the 2011 standard. YKK is able to commit to these lead levels on a global basis because it has consistent manufacturing practices around the world and is able to closely manage its raw materials supply chain. Also, YKK boasts an integrated manufacturing process and robust internal testing and inspection procedures. YKK tests its products internally using EDX (Energy Dispersive X-ray Fluorescence Spectrometer) technology to ensure these lead levels.

### Oeko-Tex

### **Oeko-Tex Standard 100**

Oeko-Tex Standard 100 is a normative document, published by the International Association for Research and Testing in the field of Textile Ecology (OEKO-TEX). It is an International Certification System for Textiles, limiting the use of Harmful Substances Testing.

It has four categories according to the Severity of Product Safety Requirement for end user:

Class-I (for Babies), Class-II (with direct contact to skin), Class-III (without direct contact to skin) & Class-IV (for decorative materials).



Each year, YKK India products are submitted to authorized testing lab for testing and certification for Class-I, Baby articles, to comply with the human ecological requirements of the standard presently established.

The certified articles fulfill the requirements of Annex XV11 of REACH (including the use of azo-dyes, nickel etc.) as well as American requirement regarding total content of lead in Baby/Children's articles.



# Standards in Textiles

# Needle Detection & KENSIN<sup>®</sup>

### **Needle Detection**

Nowadays, popular concepts such as ISO, total quality, product reliability, customer satisfaction, consumer health etc. trigger new standarts also in textile sector. Needle detectors, the machines that are very much concern of apparel manufacturers, determine the broken needles and similar metal parts which could cause serious health problems when swallowed by children. Most companies, including global retailers who have production in various countries and, local brands in domestic markets, request the apparel manufacturers to test the products through needle detectors after their production.

### YKK's Solution: KENSIN<sup>®</sup>

Leading the sector in Research&Development YKK develops products, which fulfil the requirement for needle detectors, and presents these to customers with the brand KENSIN<sup>®</sup>. Being a Japanese word, KENSIN<sup>®</sup> means; "to find broken needles". KENSIN<sup>®</sup> zippers and other products developed by YKK easily match the needle detector machines. Disregarding metal zippers and buttons, the detector finds only the broken needles. As a result, designers feel free to use any metal accessory and manufacturers satisfy their customers by testing their products through needle detectors without loosing time.


### **Needle Detector Machines**

There are two types of needle detector machines: Magnetic type machines are used to determine the broken needles, which could cause danger. Especially being sensitive to iron, these popular machines are preferred in women's wear, men's wear, baby clothes, working clothes and school uniforms. Electromagnetic needle detectors are sensitive to all metals and used in clothes such as underwear.

### **Zipper Standards**

Zipper standards for needle detector machines:

Evaluation Criteria	Value (\$)
NC-A	below \$0.8



Needle detector machines are much more sensitive to magnetic metals such as iron, nickel than to non-magnetic metals such as copper, aluminium and brass.

In order to prevent the inconvenience, YKK develops zippers' materials, surface characteristics, strength and designs after a serious researching process.

### **KENSIN<sup>®</sup>** Information

For further information about needle detectors and YKK KENSIN<sup>®</sup> products, please consult YKK Representative.



# Azo Dyes

### Azo Dyes

Usage of some dyestuff and chemical materials is prohibited according to the textile regulation, which is valid since 1st January 1995 in Germany. Mg/kg is used as measurement to restrict some others' including harmful materials. Main reason is that the ecological balance is effected negatively because of these dyestuff and chemical materials. Dyestuff, which contains free heavy metal ions and causes 23 carcinogen and alergetic chemical materials as the result of reduction, belongs to this group. Taking care of environment and human health, YKK purchases all dyestuff and chemical materials from the companies that are leader and have the same perception with YKK. YKK asks all these companies for guarentee that they do not use Azo Bonds in their production and has products tested frequently.



# Groups of Carcinogenic Chemical Materials

There are 23 groups of chemical materials that are produced as the result of reduction.These are both carcinogenic and allergenic. Some of them are; 4-aminodiphenol 4-chloro-o-toluidin 2-naftilamin o-aminoazotoluen 3,3'-dichlorobenz



### Heavy Metal Ions

Cobalt (Co), Mercury (Hg), Copper (Cu), Lead (Pb), Crome (Cr), Cadmium (Cd), Nickel (Ni), Arsenic (As)

### **REACH Regulation**

The European Regulation REACH (EC) 1907/2006 concerning the Registration, Evaluation & Authorization of Chemicals [REACH] entered into force since 2007, that places various obligations on manufacturers, importers and downstream users of substances, preparations and articles.

As a leading quality manufacturer of Zippers, Snaps & Buttons, Textile & Plastic products, YKK has taken steps to ensure that its legal obligations are met and to assure its customers of business continuity.

On 28th October 2008, the European Chemicals Agency [ECHA] published its first Candidate List of Substances of Very High Concern [SVHC] and on 13th January 2010, and on 8th and 30th March 2010, ECHA announced the 15 additional SVHC, and recently on 18th June 2010, 8 newly additional SVHC was announced to the Candidate List.

YKK has reviewed the Candidate List as on 1st November 2010 and confirms that none of the accumulated 38 listed SVHC (Substances of Very High Concern) is contained in its major products in a concentration of more than 0.1% (w/w). PVC products for certain special applications are the exception and details of any listed substances present in such articles in a concentration above 0.1% (w/w) has already been informed to Customers separately.

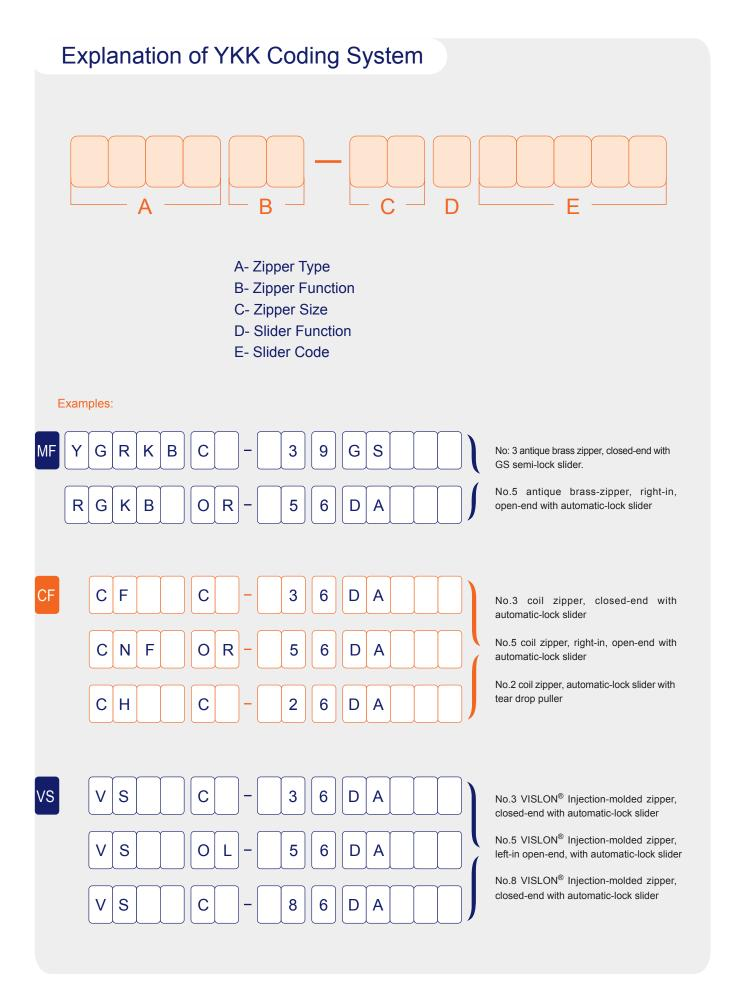
Furthermore, YKK will continue to monitor future published additions to the Candidate List and will inform its customers of any products containing listed substances with in 45 days of the publication of the list

YKK would like to reassure its customers of its commitment to offer safe and secure products through strong quality assurance procedures and YKK controlled manufacturing.



# User's Guide





20



# Zipper Type



ananananananananananananana	DTM	VS
,,,,,,,,,,,,,,,,,,,,,,,,,,,,,,,,,,,,,,,	Silver	VSMV
มากรางการการการการการการการการการการการการการก	Antique Silver	VSMR
	Antique Black	VSMJ
666556665566655665566556655665	Antique Brass	VSMB
	Combi	VS





# Zipper Function and Size

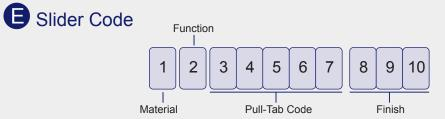
### C Zipper Size **B** Zipper Function VISLON® Size Metal Coil Injection-Molded Zipper Code Function Example Μ IND С Closed-end Μ IND IND IND Open-end OR **Right-in** Μ Μ IND Μ Open-end IND IND IND OL Left-in Μ Μ Moveable/ MR Two-Way IND Right-in Μ Μ Moveable/ Μ Μ Μ ML Two-Way Left-in Μ Μ O-Type С A 8 C 3 Two-Way Μ Μ IND Μ Μ Μ IND: Sizes produced in India M : Sizes produced in YKK Group of Companies but not in India Μ : Not available in YKK Group of Companies Μ



# Slider Function and Code

# D Slider Function

Туре	Code	Main Usage
Non-lock	1	Bag, Luggage
Pin-lock	2	Pants/Trousers
Notch-lock	3	Pockets
Non-lock with double pulls	5	Tents, Sleeping-Bag
Auto-lock	6	Apparel
Auto-lock with double pulls	7	Sleeping Bag, Out Wear, Army
Flip-over	8	Jackets, Tent, Sleeping-bag, Out Wear, Army
Semi-auto-lock	9	Pants/Trousers



### Finish

EP	Enamel Painted
C5	Silver
H1	Light Antique Silver
H6	Antique Silver
HC5	Antique Silver

### Examples





V6	Gun Metal
X6	Black Oxidized
OP	Golden Brass
IP	Antique Brass
X	Antique Copper

### **Material**

D	Diecast
G	Golden Brass
Т	Plastic

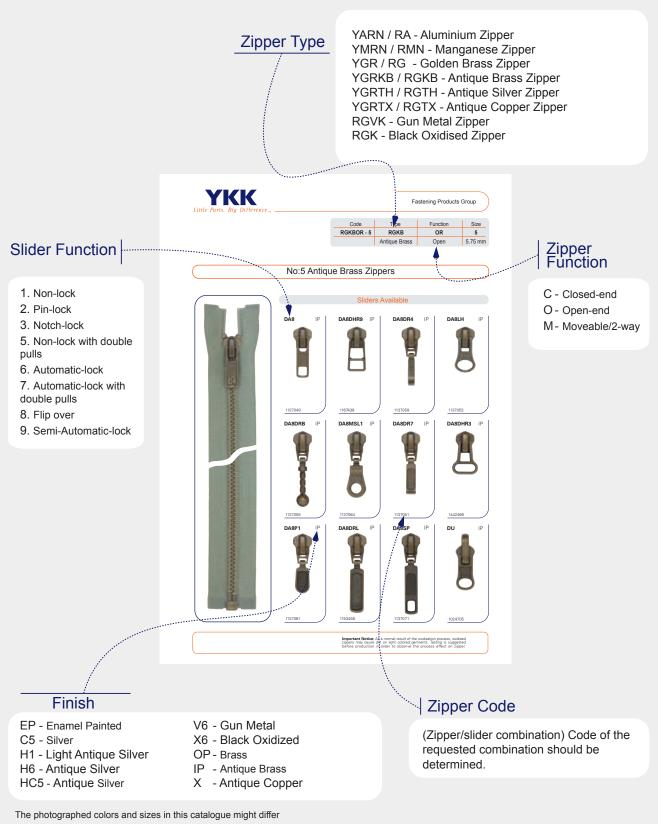


# VKK India Zipper Products Table

	Code	Туре	Function	Explanation
	YARNC-3	3	Closed	Aluminium
Metal	YMRNC-3	3	Closed	Manganese
motur	YGRC-3	3	Closed	Golden Brass
	YGRKBC-3	3	Closed	Antique Brass
	YGRTHC-3	3	Closed	Antique Silver
	YGRTXC-3	3	Closed	Antique Copper
	MGC-3	3	Closed	Golden Brass
	MGKBC-3	3	Closed	Antique Brass
	MGRBC-3 MGTHC-3	3	Closed	Antique Blass
		5		Aluminium
	RAC-5	5	Closed	
	RAOR-5		Open	Aluminium
	RGC-5	5	Closed	Golden Brass
	RGOR-5	5	Open	Golden Brass
	RGMC-5/RGMMR-5	5	Moveable/Two Way	Golden Brass
	RGKBC-5	5	Closed	Antique Brass
	RGKBOR-5	5	Open	Antique Brass
	RGMKBC-5/RGMKBMR-5	5	Moveable/Two Way	Antique Brass
	RGTHC-5	5	Closed	Antique Silver
	RGTHOR-5	5	Open	Antique Silver
	RGMTHC-5/RGMTHMR-5	5	Moveable/Two Way	Antique Silver
	RGTXC-5	5	Closed	Antique Copper
	RGTXOR-5	5	Open	Antique Copper
	RGMTXC-5/RGMTXMR-5	5	Moveable/Two Way	Antique Copper
	RGVKC-5	5	Closed	Gun Metal
	RGVKOR-5	5	Open	Gun Metal
	RGKC-5	5	Closed	Black Oxidized
	RGKOR-5	5	Open	Black Oxidized
	RMNC-5	5	Closed	Manganese
	RMNOR-5	5		-
	RMNMC-5/RMNMMR-5	5	Open Movcable/Two Way	Manganese
			Moveable/Two Way	Manganese
	MGC-7	7	Closed	Golden Brass
	MGOR-7	7	Open	Golden Brass
	MGKBC-7	7	Closed	Antique Brass
	MGKBOR-7	7	Open	Antique Brass
	MGTHC-7	7	Closed	Antique Silver
	MGTHOR-7	7	Open	Antique Silver
	MGC-10	10	Closed	Golden Brass
	MGOR-10	10	Open	Golden Brass
	MGKBC-10	10	Closed	Antique Brass
	MGKBOR-10	10	Open	Antique Brass
	MGTHC-10	10	Closed	Antique Silver
	MGTHOR-10	10	Open	Antique Silver
	CHC-2	2	Closed	Conceal/Hidden
Coil	CHC-3	3	Closed	Conceal/Hidden
0011	CFC-3	3	Closed	Polyester Tape
	CINC-3	3	Closed	Polyester Tape
	LFC-3	3	Closed	Polyester Tape
	3 CF CHAIN	3	Chain	
	3 FRF CHAIN	3	Chain	
	CNFC-5	5	Closed	Polyester Tape
	CNFOR-5	5	Open	Polyester Tape
	CNFC-5	5	Closed Two Way	Polyester Tape
		5	Closed	Aqua Guard
	CNTC-5	5		Aqua Guaid
	5 CN CHAIN	5	Chain	
	5 RCF CHAIN		Chain	
			Chain	
	8 RCF CHAIN	8		
	10 RCF CHAIN	8 10	Chain	
	10 RCF CHAIN	10	Chain	
	10 RCF CHAIN VSC-3	10 3	Chain	
SLON®	10 RCF CHAIN VSC-3 VFOR-3	10 3 3	Chain Closed Open	
ISLON®	10 RCF CHAIN VSC-3 VFOR-3 VSMVC-3	10 3 3 3	Chain	Silver
SLON <sup>®</sup> ection-	10 RCF CHAIN VSC-3 VFOR-3	10 3 3	Chain Closed Open	Silver Antique Brass
ection-	10 RCF CHAIN VSC-3 VFOR-3 VSMVC-3 VSMBC-3	10 3 3 3 3 3	Closed Open Closed Closed	Antique Brass
ection-	10 RCF CHAIN VSC-3 VFOR-3 VSMVC-3 VSMBC-3 VSMJC-3	10 3 3 3 3 3 3 3	Closed Open Closed Closed Closed	Antique Brass Antique Black
ection-	10 RCF CHAIN VSC-3 VFOR-3 VSMVC-3 VSMBC-3 VSMJC-3 VSMRC-3	10 3 3 3 3 3 3 3 3	Closed Open Closed Closed Closed Closed	Antique Brass
ection-	10 RCF CHAIN VSC-3 VFOR-3 VSMVC-3 VSMBC-3 VSMJC-3 VSMRC-3 VSMRC-3 VSC-5	10 3 3 3 3 3 3 3 5	Chain Closed Open Closed Closed Closed Closed Closed	Antique Brass Antique Black
ection-	10 RCF CHAIN VSC-3 VFOR-3 VSMVC-3 VSMBC-3 VSMJC-3 VSMRC-3 VSMRC-3 VSC-5 VSOR-5	10 3 3 3 3 3 3 3 5 5 5	Chain Closed Open Closed Closed Closed Closed Closed Closed	Antique Brass Antique Black
ection-	10 RCF CHAIN VSC-3 VFOR-3 VSMVC-3 VSMBC-3 VSMJC-3 VSMRC-3 VSMRC-3 VSC-5	10 3 3 3 3 3 3 3 5	Chain Closed Open Closed Closed Closed Closed Closed	Antique Brass Antique Black
ection-	10 RCF CHAIN VSC-3 VFOR-3 VSMVC-3 VSMBC-3 VSMJC-3 VSMRC-3 VSMRC-3 VSC-5 VSOR-5 VSOR-5	10 3 3 3 3 3 3 3 5 5 5 5 5	Chain Closed Open Closed Closed Closed Closed Closed Closed Closed Moveable/Two Way	Antique Brass Antique Black Antique Silver
ection-	10 RCF CHAIN VSC-3 VFOR-3 VSMVC-3 VSMBC-3 VSMJC-3 VSMJC-3 VSMRC-3 VSC-5 VSOR-5 VSOR-5 VSMMR-5 VSMVC-5	10 3 3 3 3 3 3 5 5 5 5 5 5 5 5 5	Chain Closed Open Closed Closed Closed Closed Closed Closed Closed Closed Closed	Antique Brass Antique Black Antique Silver Silver
ISLON <sup>®</sup> ection- molded	10 RCF CHAIN VSC-3 VFOR-3 VSMVC-3 VSMBC-3 VSMJC-3 VSMRC-3 VSC-5 VSOR-5 VSOMR-5 VSMVC-5 VSMVC-5	10 3 3 3 3 3 3 5 5 5 5 5 5 5 5 5 5 5	Chain Closed Open Closed Closed Closed Closed Closed Closed Moveable/Two Way Closed Open	Antique Brass Antique Black Antique Silver Silver Silver
ection-	10 RCF CHAIN VSC-3 VFOR-3 VSMVC-3 VSMBC-3 VSMJC-3 VSMRC-3 VSOR-5 VSOR-5 VSMWC-5 VSMVOR-5 VSMVOR-5 VSMVMR-5	10 3 3 3 3 3 3 3 5 5 5 5 5 5 5 5 5 5 5	Chain Closed Open Closed Close	Antique Brass Antique Black Antique Silver Silver Silver Silver Silver
ection-	10 RCF CHAIN VSC-3 VFOR-3 VSMVC-3 VSMBC-3 VSMJC-3 VSMRC-3 VSC-5 VSOR-5 VSOMR-5 VSMVC-5 VSMVC-5	10 3 3 3 3 3 3 5 5 5 5 5 5 5 5 5 5 5 5 5	Chain Closed Open Closed Closed Closed Closed Closed Closed Moveable/Two Way Closed Open	Antique Brass Antique Black Antique Silver Silver Silver
ISLON <sup>®</sup> jection- molded	10 RCF CHAIN VSC-3 VFOR-3 VSMVC-3 VSMBC-3 VSMJC-3 VSMRC-3 VSOR-5 VSOR-5 VSMWC-5 VSMVOR-5 VSMVOR-5 VSMVMR-5	10 3 3 3 3 3 3 3 5 5 5 5 5 5 5 5 5 5 5	Chain Closed Open Closed Close	Antique Brass Antique Black Antique Silver Silver Silver Silver Silver
ection-	10 RCF CHAIN VSC-3 VFOR-3 VSMVC-3 VSMBC-3 VSMJC-3 VSMRC-3 VSC-5 VSOR-5 VSMVR-5 VSMVOR-5 VSMVOR-5 VSMVMR-5 VSMVMR-5 VSMBC-5	10 3 3 3 3 3 3 5 5 5 5 5 5 5 5 5 5 5 5 5	Chain Closed Open Closed Closed Closed Closed Closed Closed Closed Closed Closed Closed Closed Open Moveable/Two Way Closed Open	Antique Brass Antique Black Antique Silver Silver Silver Silver Silver Antique Brass Antique Brass
ection-	10 RCF CHAIN VSC-3 VFOR-3 VSMVC-3 VSMVC-3 VSMJC-3 VSMRC-3 VSMRC-3 VSC-5 VSOR-5 VSMVOR-5 VSMVOR-5 VSMVOR-5 VSMVOR-5 VSMVOR-5 VSMVOR-5 VSMBC-5 VSMBR-5	10 3 3 3 3 3 3 3 5 5 5 5 5 5 5 5 5 5 5 5	Chain Closed Open Closed Close	Antique Brass Antique Black Antique Silver Silver Silver Silver Silver Antique Brass Antique Brass Antique Brass
ection-	10 RCF CHAIN VSC-3 VFOR-3 VSMVC-3 VSMBC-3 VSMBC-3 VSMRC-3 VSOR-5 VSOR-5 VSOR-5 VSMVOR-5 VSMVOR-5 VSMVOR-5 VSMVOR-5 VSMBMR-5 VSMJC-5	10 3 3 3 3 3 3 5 5 5 5 5 5 5 5 5 5 5 5 5	Chain Closed Open Closed	Antique Brass Antique Black Antique Silver Silver Silver Silver Antique Brass Antique Brass Antique Brass Antique Brass Antique Black
ection-	10 RCF CHAIN VSC-3 VFOR-3 VSMVC-3 VSMBC-3 VSMJC-3 VSMC-3 VSC-5 VSOR-5 VSOR-5 VSMVC-5 VSMVC-5 VSMVOR-5 VSMVOR-5 VSMBMR-5 VSMBMR-5 VSMJOR-5 VSMJOR-5	10 3 3 3 3 3 3 5 5 5 5 5 5 5 5 5 5 5 5 5	Chain Closed Open Closed Close	Antique Brass Antique Black Antique Silver Silver Silver Silver Silver Antique Brass Antique Brass Antique Brass Antique Black Antique Black
ection-	10 RCF CHAIN VSC-3 VFOR-3 VSMVC-3 VSMBC-3 VSMBC-3 VSMRC-3 VSOR-5 VSOR-5 VSOR-5 VSMVOR-5 VSMVOR-5 VSMVOR-5 VSMVOR-5 VSMBMR-5 VSMJC-5	10 3 3 3 3 3 3 5 5 5 5 5 5 5 5 5 5 5 5 5	Chain Closed Open Closed	Antique Brass Antique Black Antique Silver Silver Silver Silver Antique Brass Antique Brass Antique Brass Antique Brass Antique Black
ection-	10 RCF CHAIN VSC-3 VFOR-3 VSMVC-3 VSMBC-3 VSMJC-3 VSMC-3 VSC-5 VSOR-5 VSOR-5 VSMVC-5 VSMVC-5 VSMVOR-5 VSMVOR-5 VSMBMR-5 VSMBMR-5 VSMJOR-5 VSMJOR-5	10 3 3 3 3 3 3 5 5 5 5 5 5 5 5 5 5 5 5 5	Chain Closed Open Closed Close	Antique Brass Antique Black Antique Silver Silver Silver Silver Silver Antique Brass Antique Brass Antique Brass Antique Black Antique Black
ection-	10 RCF CHAIN VSC-3 VFOR-3 VSMVC-3 VSMBC-3 VSMBC-3 VSMRC-3 VSMC-3 VSOR-5 VSMVC-5 VSMVC-5 VSMVC-5 VSMVOR-5 VSMVOR-5 VSMVOR-5 VSMJOR-5 VSMJOR-5 VSMJOR-5 VSMJOR-5	10 3 3 3 3 3 3 5 5 5 5 5 5 5 5 5 5 5 5 5	Chain Closed Open Closed Closed Closed Closed Closed Closed Closed Closed Closed Moveable/Two Way Closed Open Moveable/Two Way Closed Open Moveable/Two Way Closed Open Moveable/Two Way	Antique Brass Antique Black Antique Silver Silver Silver Silver Antique Brass Antique Brass Antique Black Antique Black Antique Black Antique Black







from the actual products. Please ask for a sample if the exact matching is important.

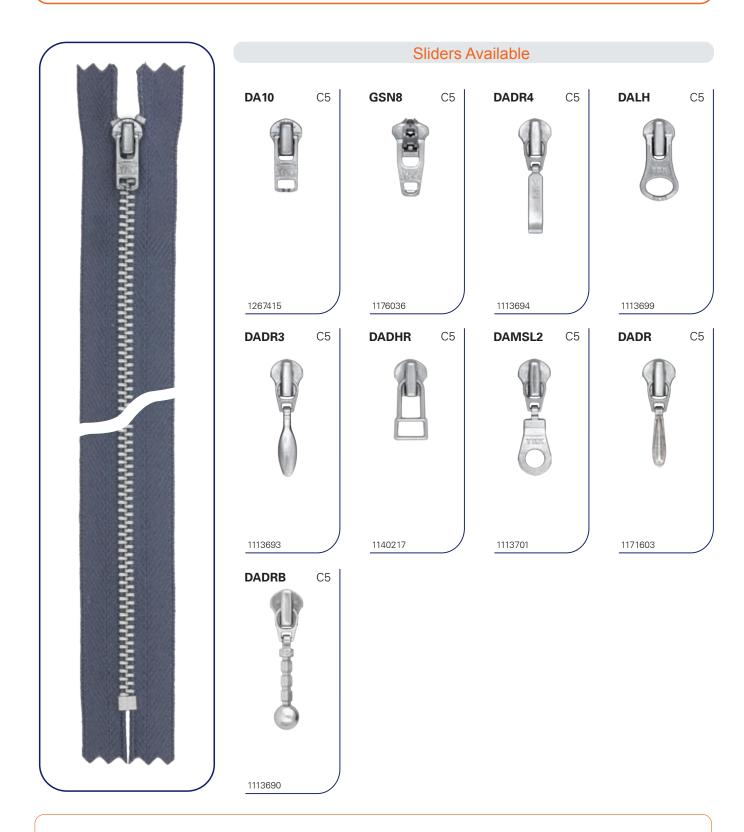


# **Metal Zippers**



Code	Туре	Function	Size
YARNC - 3	YARN	С	3
	Aluminium	Closed	4.50 mm

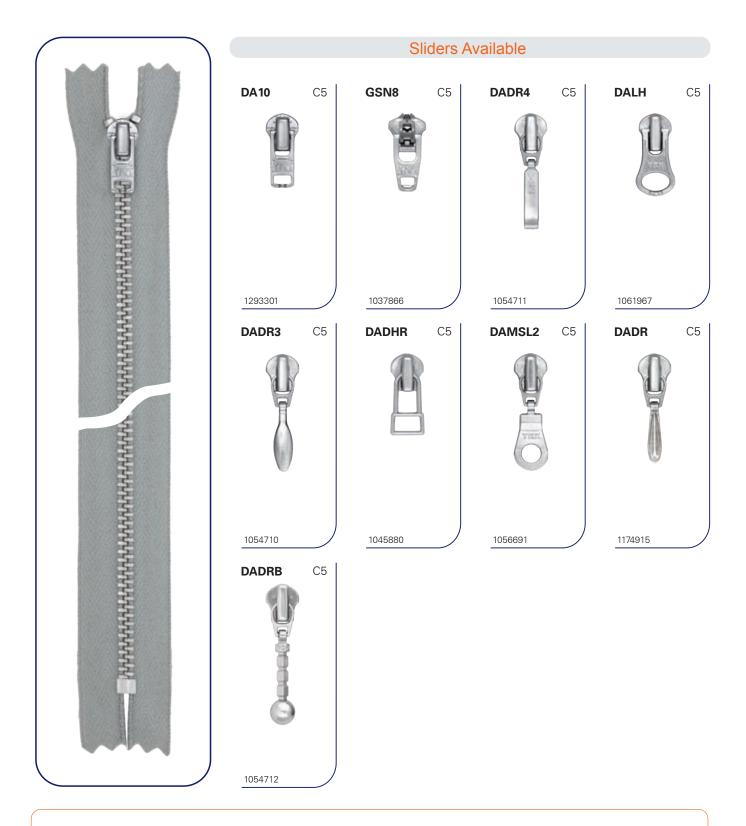
# No:3 Aluminium Zippers





Code	Туре	Function	Size
YMRNC - 3	YMRN	С	3
	Manganese	Closed	4.50 mm

# No:3 Manganese Zippers





Code	Туре	Function	Size
YGRC - 3	YGR	С	3
	Golden Brass	Closed	4.50 mm

# No:3 Golden Brass Zippers

	Sliders Available				
		Olders P	wallable		
	GSN8 J	<b>DA10</b> OP	DADR4 OP	DALH OP	
ANNING SPO					
10000	1029511	1266958	1054398	1095552	
臣	DADR3 OP	DADHR OP	DAMSL2 OP	DADR OP	
臣	1069792	1180344	1129000	1069791	
	<b>DADRB</b> ОР				



Code	Туре	Function	Size
YGRKBC - 3	YGRKB	С	3
	Antique Brass	Closed	4.50 mm

# No:3 Antique Brass Zippers




29



Code	Туре	Function	Size
YGRTHC - 3	YGRTH	С	3
	Antique Silver	Closed	4.50 mm

# No:3 Antique Silver Zippers



For Oeko-Tex Standards, consult YKK Representative.

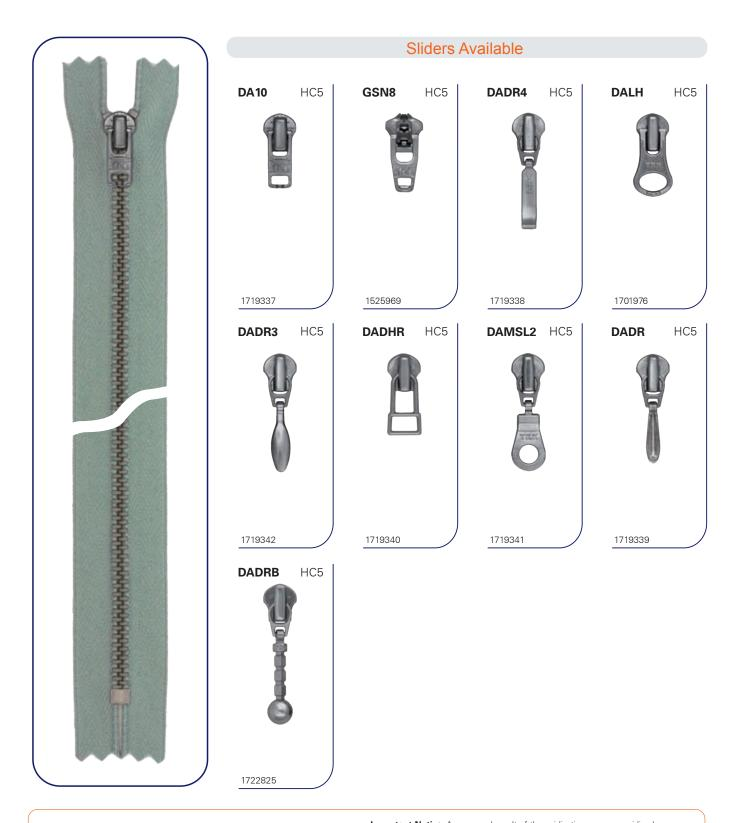
**Important Notice:** As a normal result of the oxidization process, oxidized zippers may cause dirt on light colored garments. Testing is suggested before production in order to observe the process effect on zipper.



Code	Туре	Function	Size
YGRTHC - 3	YGRTH	С	3
	Antique Silver	Closed	4.50 mm

#### Y ZIP® Y-type Zipper

## No:3 Antique Silver Zippers



10/10



Code	Туре	Function	Size
YGRTXC - 3	YGRTX	С	3
	Antique Copper	Closed	4.50 mm

#### Y ZIP® Y-type Zipper

## No:3 Antique Copper Zippers



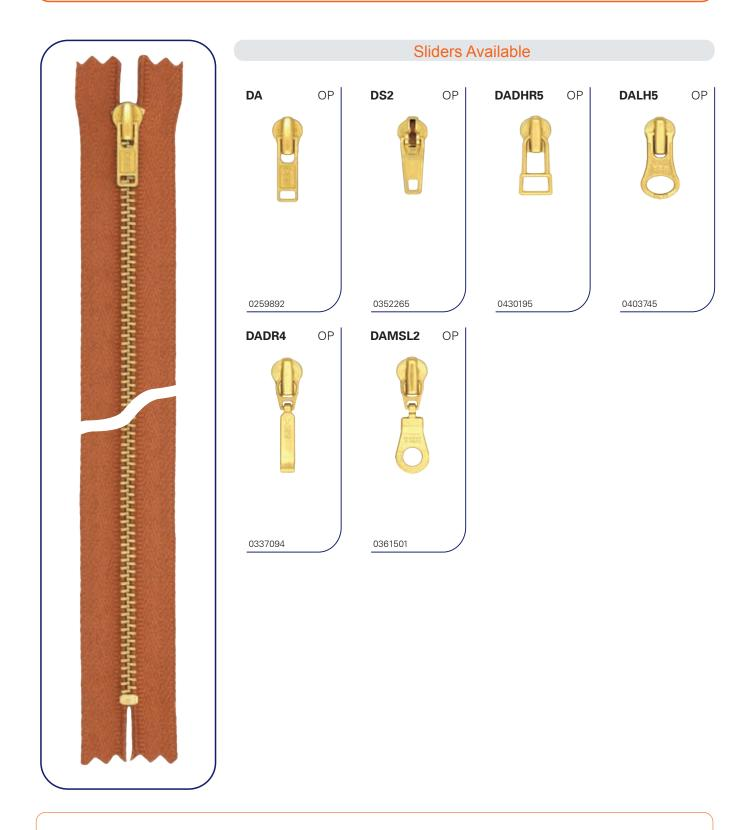
**Important Notice:** As a normal result of the oxidization process, oxidized zippers may cause dirt on light colored garments. Testing is suggested before production in order to observe the process effect on zipper.

10/10



Code	Туре	Function	Size
MGC - 3	MG	С	3
	Golden Brass	Closed	4.30 mm

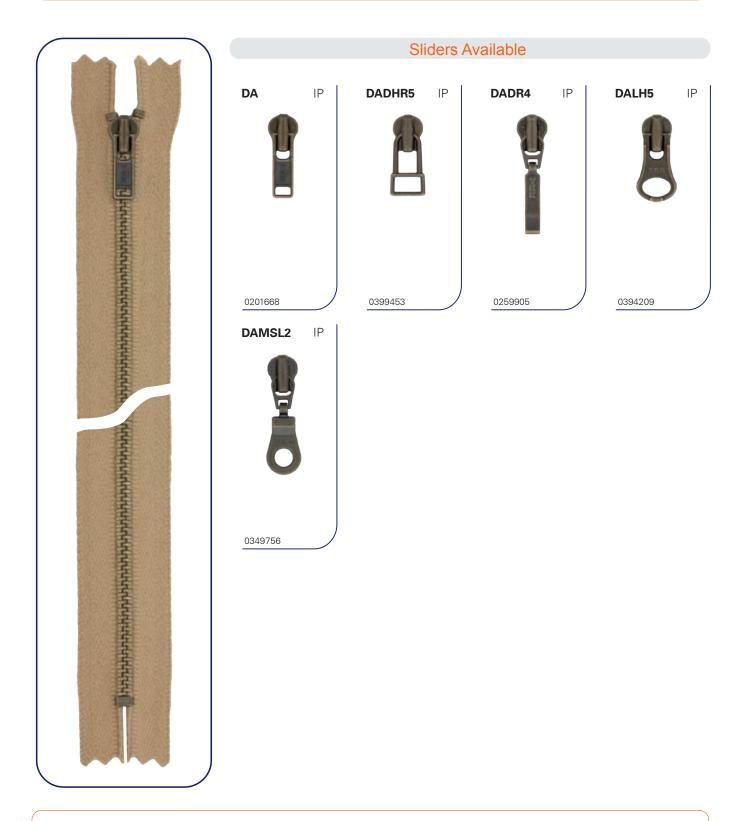
## No:3 Golden Brass Zippers





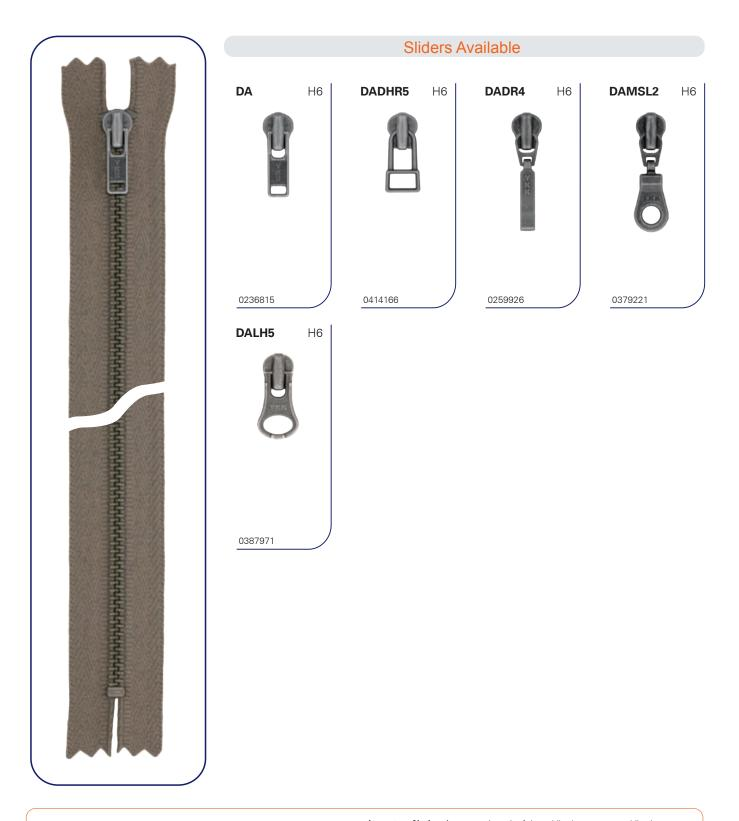
Code	Туре	Function	Size
MGKBC - 3	MGKB	С	3
	Antique Brass	Closed	4.30 mm

## No:3 Antique Brass Zippers





Code	Туре	Function	Size
MGTHC - 3	MGTH	С	3
	Antique Silver	Closed	4.30 mm



10/10



Code	Туре	Function	Size	
RAC - 5	RA	С	5	
	Aluminium	Closed	5.75 mm	

# No:5 Aluminium Zippers

			Slider	s Available	
	DA8	C5	DA8DHR9 C5		DA8LH C5
	1166814 DA8DRB	C5	1168159 DA8MSL1 C5	<u>1168999</u> <b>DA8DR7</b> C5	<u>1154922</u> DA8DHR3 C5
	1169001		1141173	1169000	1710424
E E	DA8P1	C5	DA8DRL C5		
	1169020		1169002	1169025	/



Code	Туре	Function	Size
RAOR - 5	RA	OR	5
	Aluminium	Open	5.75 mm

## No:5 Aluminium Zippers





Code	Туре	Function	Size
RGC- 5	RG	С	5
	Golden Brass	Closed	5.75 mm

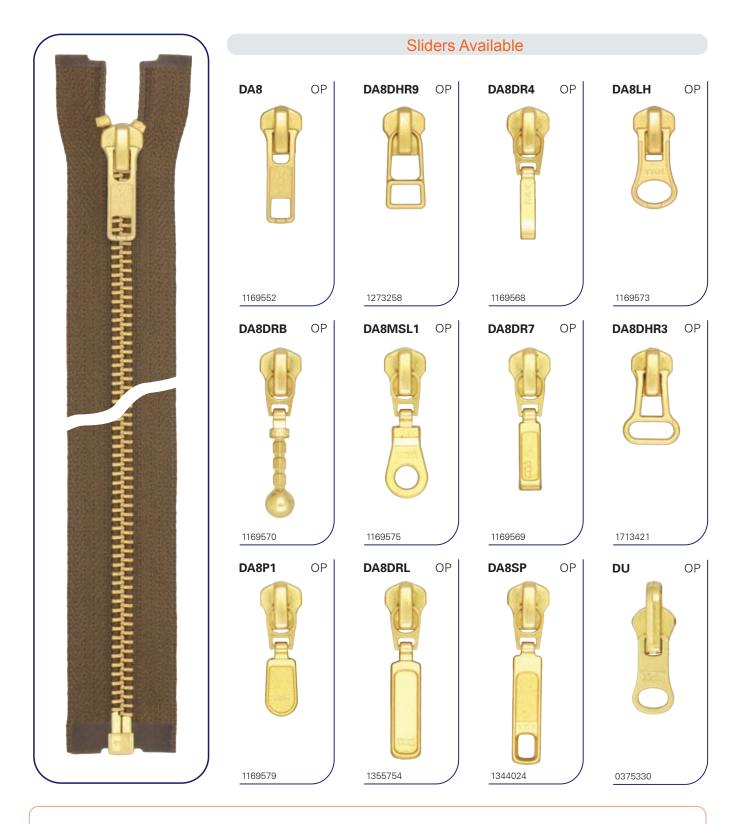
# No:5 Golden Brass Zippers

			Sli	ders Av	vailable			
	DA8	OP	DA8DHR9	OP	DA8DR4	OP	DA8LH	OP
							E	
	1169133		1265452		1169145		1169153	
1	DA8DRB	OP	DA8MSL1	OP	DA8DR7	OP	DA8DHR3	OP
11111111111111111111111111111111111111	1169149		1169155		1169147		1710427	
	DA8P1	OP	DA8DRL	OP	DA8SP	OP		



Code	Туре	Function	Size
RGOR- 5	RG	OR	5
	Golden Brass	Open	5.75 mm

## No:5 Golden Brass Zippers

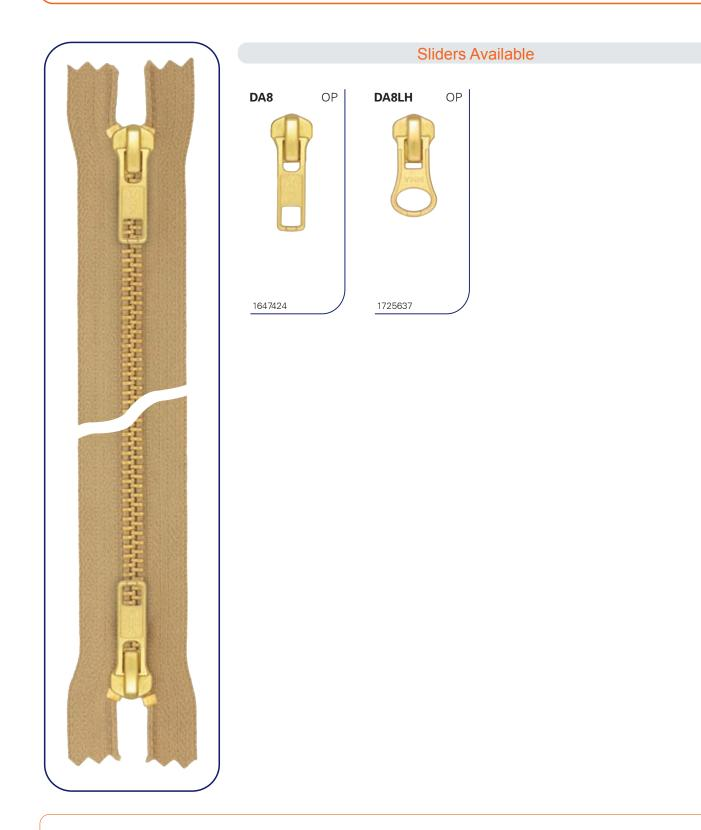




Code	Туре	Function	Size
RGMC - 5	RG	MC	5
	Golden Brass	2-Way Closed	5.75 mm

Available in Antique Brass, Antique Silver, Antique Copper and Manganese finishes also

### No:5 Golden Brass 2-Way Zippers





Code	Туре	Function	Size
RGMMR- 5	RG	MR	5
	Golden Brass	2-Way	5.75 mm

Available in Antique Brass, Antique Silver, Antique Copper and Manganese finishes also

### No:5 Golden Brass 2-Way Zippers

			Sli	ders A	vailable			
	DA8	OP	DA8DHR9	OP	DA8DR4	OP	DA8LH	OP
<b>唐</b>	1485610		1585925		1495061		1485274	
E	DA8DRB	OP	DA8MSL1	OP	DA8DR7	OP	DA8DHR3	OP
				)				
目目	1534989		1511648		1496642		1710431	
	DA8P1	OP	DA8DRL	OP	DA8SP	OP	DU	OP
	1710432		1582209		1710433		1502324	

10/10



Code	Туре	Function	Size
RGKBC - 5	RGKB	С	5
	Antique Brass	Closed	5.75 mm


# No:5 Antique Brass Zippers

		Sli	ders Ava	ailable			
A8	IP	DA8DHR9	IP	DA8DR4	IP	DA8LH	IP
137368		1128038		1137379		1137374	
	IP	DA8MSL1	IP	DA8DR7	IP	DA8DHR3	IP
	IP	1137375 DA8DRL	IP	1137369 DA8SP	IP	1321913	
	137368 ASDRB	137368 ASDRB IP ASP1 IP ASP1 IP ASP1 IP	ASDRB IP ASP1 IP ASP1 IP ASP1 IP ASP1 IP ASP1 IP ASP1 IP ASP1 IP ASP1 IP IC IIIIIIIIIIIIIIIIIIIIIIIIIIIIIIII	ASDRB IP ASP1 IP AS	Image: Image	ASPT P P P P P P P P P P P P P	Image: state



Code	Туре	Function	Size
<b>RGKBOR - 5</b>	RGKB	OR	5
	Antique Brass	Open	5.75 mm

### No:5 Antique Brass Zippers






Code	Туре	Function	Size
RGTHC - 5	RGTH	С	5
	Antique Silver	Closed	5.75 mm

		Slid	lers Av	ailable			
DA8	H6	DA8DHR9	H6	DA8DR4	H6	DA8LH	H6
1134657		1137056		1137019		1134704	
DASDRB	H6	DA8MSL1	H6	DA8DR7	H6	DA8DHR3	H6
1137022 DA8P1	H6	1137024 DA8DRL If 1000000000000000000000000000000000000	H6	1137018 DA8SP	H6	1322330	




Code	Туре	Function	Size
<b>RGTHOR - 5</b>	RGTH	OR	5
	Antique Silver	Open	5.75 mm



For Oeko-Tex Standards, consult YKK Representative. 45




Code	Туре	Function	Size
RGTHC - 5	RGTH	С	5
	Antique Silver	Closed	5.75 mm



**Important Notice:** As a normal result of the oxidization process, oxidized zippers may cause dirt on light colored garments. Testing is suggested before production in order to observe the process effect on zipper.



Code	Туре	Function	Size
<b>RGTHOR - 5</b>	RGTH	OR	5
	Antique Silver	Open	5.75 mm



**Important Notice:** As a normal result of the oxidization process, oxidized zippers may cause dirt on light colored garments. Testing is suggested before production in order to observe the process effect on zipper.



Code	Туре	Function	Size
RGTXC - 5	RGTX	С	5
	Antique Copper	Closed	5.75 mm

## No:5 Antique Copper Zippers

		Sliders A	vailable	
	DA8 X	DA8DHR9 X	DA8DR4 X	DA8LH X
	1289694 DA8DRB X	1298140 DA8MSL1 X	1505461 DA8DR7 X	1150334 DA8DHR3 X
Annananana annanananananananan	DA8DRB X	DA8MSL1 X	DA8DR7 X	1516214
重	DA8P1 X	DA8DRL X	DA8SP X	
Classes and a second se	1712960	1644300	1537806	



Code	Туре	Function	Size
RGTXOR - 5	RGTX	OR	5
	Antique Copper	Open	5.75 mm

### No:5 Antique Copper Zippers





Code	Туре	Function	Size	
RGVKC - 5	RGVK	С	5	
	Gun Metal	Closed	5.75 mm	

### No:5 Gun Metal Zippers


			Sli	ders Av	vailable			
	DA8	V6	DA8DHR9	V6	DASDR4	V6	DASLH	V6
	1416864		1454152		1653518		1415663	
	DA8DRB	V6	DA8MSL1	V6	DA8DR7	V6	DA8DHR3	V6
							4	
dana norder dana dana norder dana norder dana	1575498		1507809		1526613		1714076	
	DA8P1	V6	DA8DRL	V6	DA8SP	V6		

For Oeko-Tex Standards, consult YKK Representative. 50



Code	Туре	Function	Size
<b>RGVKOR - 5</b>	RGVK	OR	5
	Gun Metal	Open	5.75 mm


#### No:5 Gun Metal Zippers





Code	Туре	Function	Size
RGKC - 5	RGK	С	5
	Black Oxidised	Closed	5.75 mm

### No:5 Black Oxidised Zippers





Code	Туре	Function	Size
RGKOR - 5	RGK	OR	5
	Black Oxidised	Open	5.75 mm

# No:5 Black Oxidised Zippers

		Sli	ders Av	vailable			
DA8	X6	DA8DHR9	X6	DA8DR4	X6	DA8LH	X6
1169365 DA8DRB	X6	1717680 DA8MSL1	X6	1717683 DA8DR7	X6	1717684 DA8DHR3	X6
1717685		1717686		1717687		1717688	
DA8P1	X6	DA8DRL	X6	DA8SP	X6	DU	X6

**Important Notice:** As a normal result of the oxidization process, oxidized zippers may cause dirt on light colored garments. Testing is suggested before production in order to observe the process effect on zipper.



Code	Туре	Function	Size	
RMNC - 5	RMN	С	5	
	Manganese	Closed	5.75 mm	

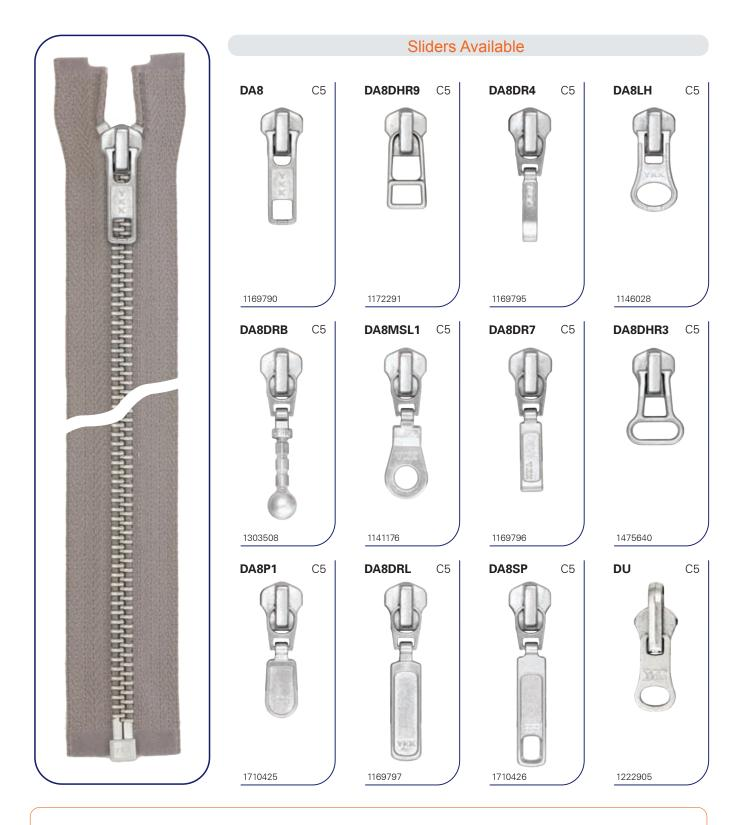
# No:5 Manganese Zippers

			Slide	ers Available			
			Circo				
	DA8	C5	DA8DHR9 C	DA8DR4	C5	DA8LH	C5
						I	
	1168443		1172290	1169755		1146029	
Ē	DA8DRB	C5	DA8MSL1	DA8DR7	C5	DA8DHR3	C5
HINNIN WANNAN						A	
Ę	1303507		1141174	1169756		1475639	
E.	DA8P1	C5	DA8DRL C	DA8SP	C5		
	1476674		1169757	1495499			



Code	Туре	Function	Size
RMNOR - 5	RMN	OR	5
	Manganese	Open	5.75 mm

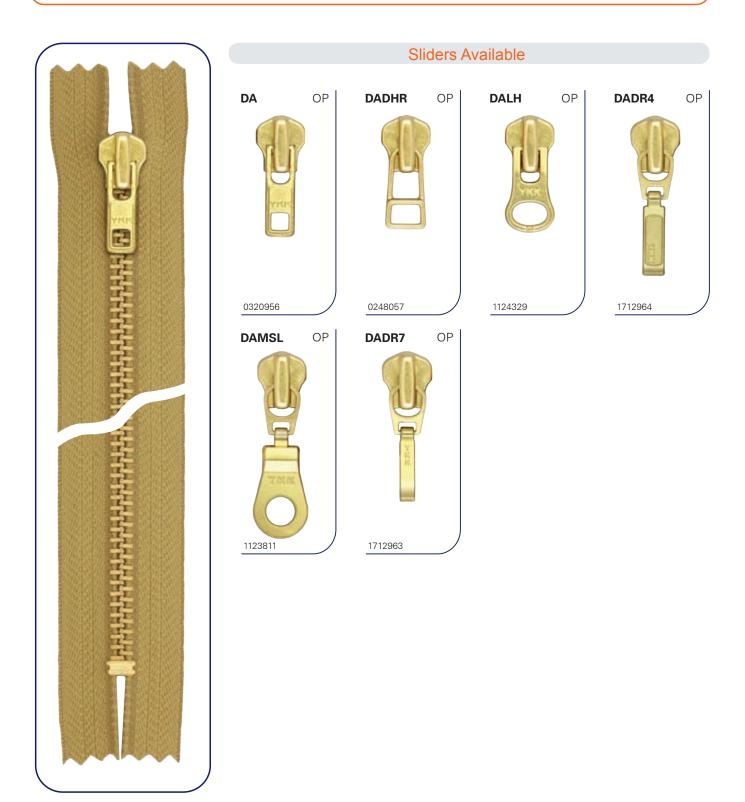
## No:5 Manganese Zippers





Code	Туре	Function	Size
MGC - 7	MG	С	7
	Golden Brass	Closed	6.40 mm

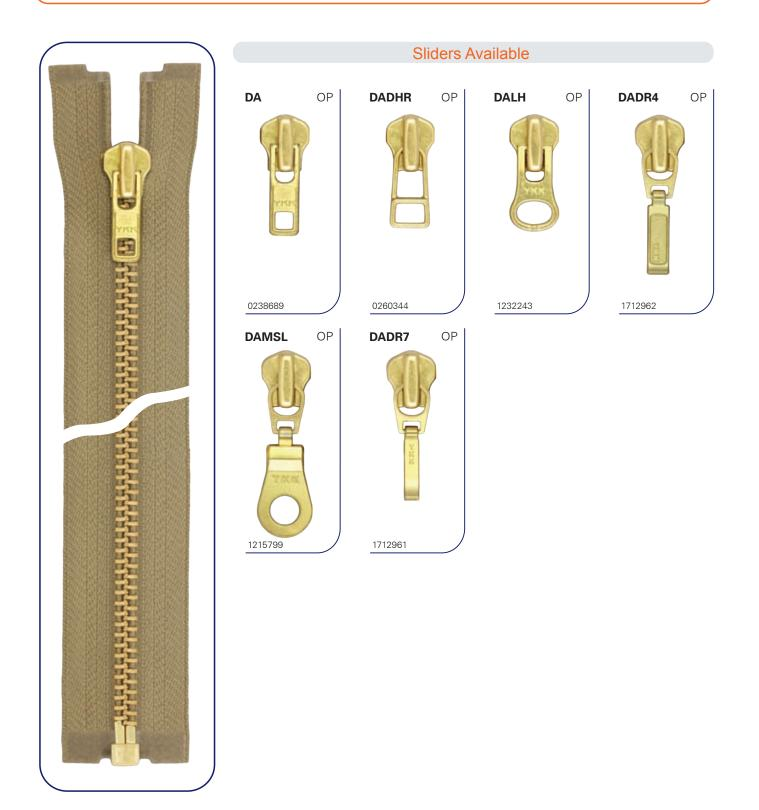
## No:7 Golden Brass Zippers





Code	Туре	Function	Size
MGOR - 7	MG	OR	7
	Golden Brass	Open	6.40 mm


## No:7 Golden Brass Zippers





Code	Туре	Function	Size
MGKBC - 7	MGKB	С	7
	Antique Brass	Closed	6.40 mm

### No:7 Antique Brass Zippers






Code	Туре	Function	Size
MGKBOR - 7	MGKB	OR	7
	Antique Brass	Open	6.40 mm

#### No:7 Antique Brass Zippers






Code	Туре	Function	Size
MGTHC - 7	MGTH	С	7
	Antique Silver	Closed	6.40 mm





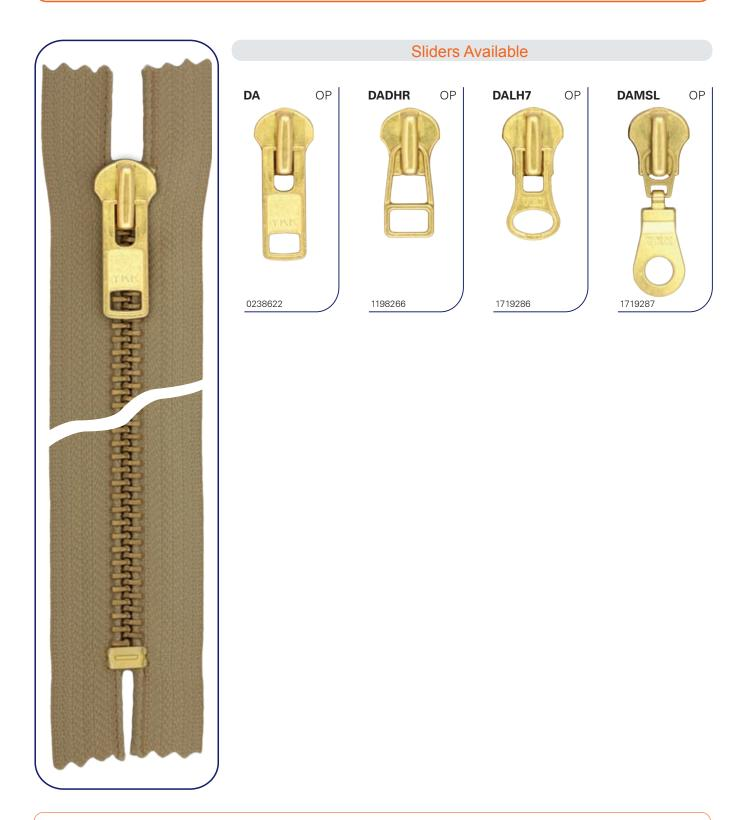
Code	Туре	Function	Size
MGTHOR - 7	MGTH	OR	7
	Antique Silver	Open	6.40 mm





Code	Туре	Function	Size
MGC - 10	MG	С	10
	Golden Brass	Closed	8.50 mm

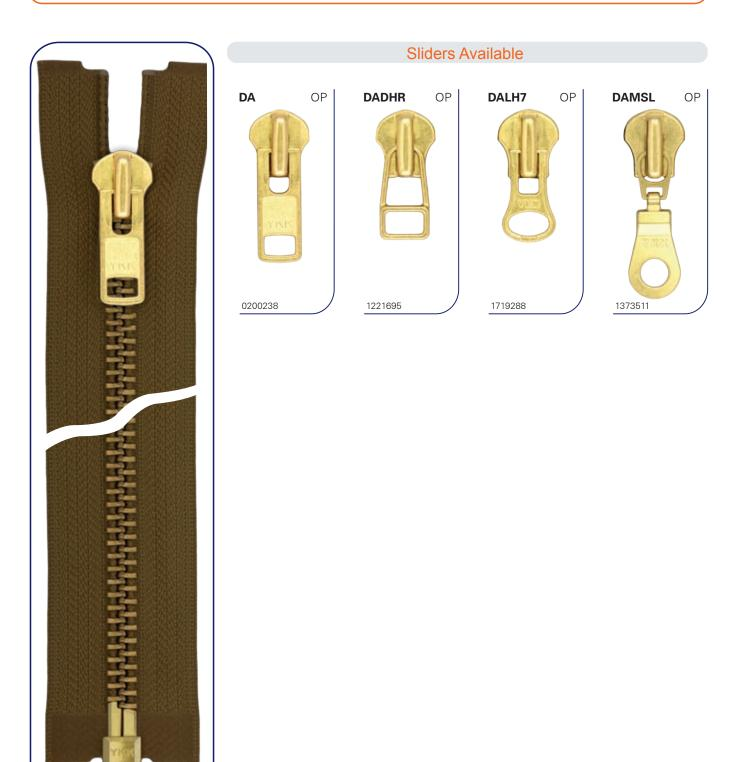
## No:10 Golden Brass Zippers





Code	Туре	Function	Size
MGOR - 10	MG	OR	10
	Golden Brass	Open	8.50 mm

## No:10 Golden Brass Zippers





Code	Туре	Function	Size
MGKBC - 10	MGKB	С	10
	Antique Brass	Closed	8.50 mm


## No:10 Antique Brass Zippers





Code	Туре	Function	Size
MGKBOR - 10	MGKB	OR	10
	Antique Brass	Open	8.50 mm

## No:10 Antique Brass Zippers





Code	Туре	Function	Size
MGTHC - 10	MGTH	С	10
	Antique Silver	Closed	8.50 mm





Code	Туре	Function	Size
MGTHOR - 10	MGTH	OR	10
	Antique Silver	Open	8.50 mm

#### No:10 Antique Silver Zippers





# **Coil Zippers**

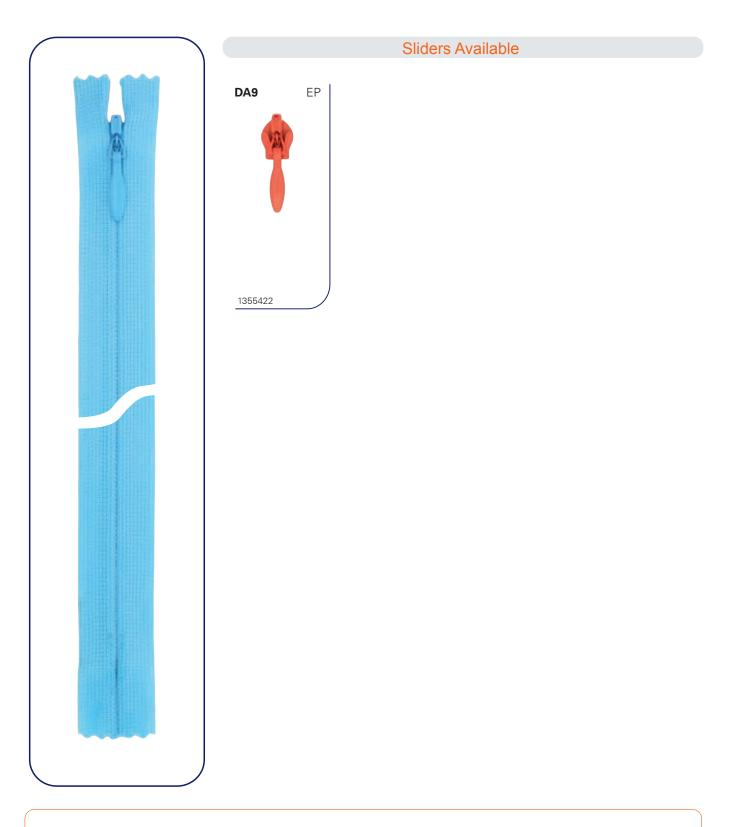
Coil Zippers



Code	Туре	Function	Size
CHC - 2	СН	С	2
	Hidden	Closed	4.15 mm

#### CONCEAL®

# No:2 Hidden Zippers

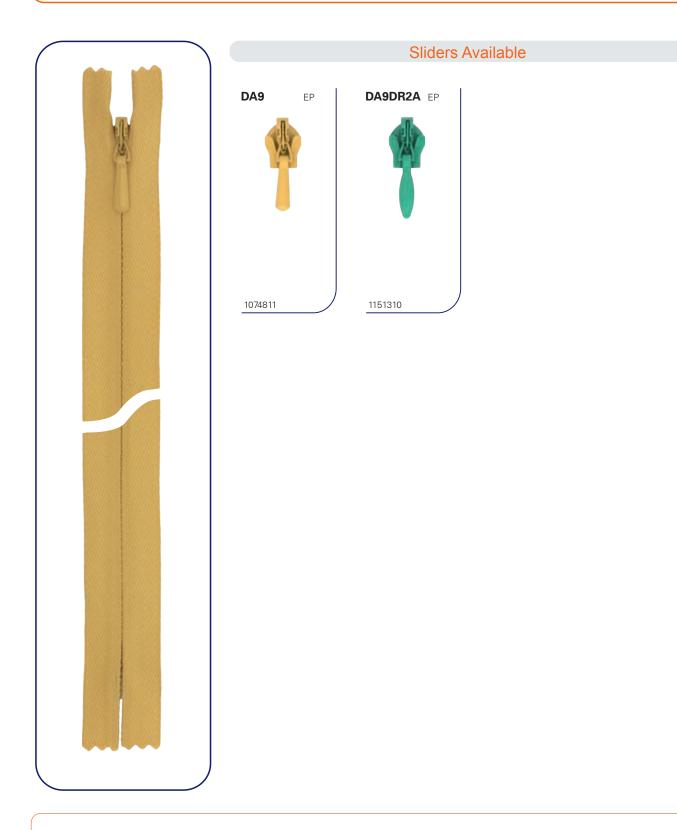




Code	Туре	Function	Size
CHC - 3	СН	С	3
	Hidden	Closed	4.90 mm

#### CONCEAL®

## No:3 Hidden Zippers



69



Code	Type Function		Size
CFC - 3	CF	С	
	Coil	Closed	4.15 mm


### No:3 Coil Zippers

		SI	iders A	vailable			
DA	EP	DADHR7	EP	DADR4	EP	DADR	EP
0230750 DADR3	EP	0364181 DALH	EP	0255437 DAMSL2	EP	0246475	
0272875		0355490		0262615			
Metal Top S STANDAR	Stop RD	Plastic Top S P-TOP	atop	Plastic Top P-TB	Stop		
Metal Bottom	Stop	Metal Bottom	Stop	Plastic Bottor	n Stop		



Code	Type Function		Size	
CFC - 3	CF	С	3	
	Coil	Closed	4.15 mm	

#### No:3 Coil Zippers






## Trousers/Pants Zippers





Code	Туре	Function	Size
CFC - 45	CF	С	4.5
	Coil	Closed	5.15 mm

### No:45 Coil Zippers





Code	Туре	Function	Size
CNFC - 5	CNF	С	5
	Coil	Closed	6.50 mm

#### No:5 Coil Zippers Zippers







Code	Туре	Function	Size
CNFOR - 5	CNF	OR	5
	Coil	Open	6.50 mm

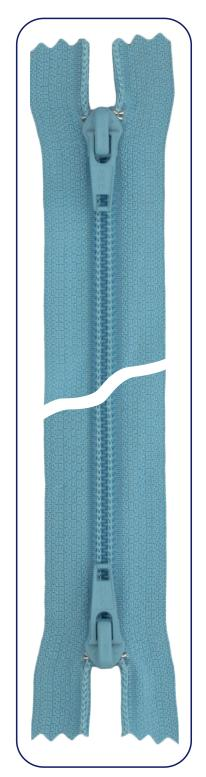
# No:5 Coil Zippers Zippers





Code	Туре	Function	Size
CNFC - 5*	CNF	С	5
	Coil	2-Way	6.50 mm

### No:5 Coil 2-Way Zippers





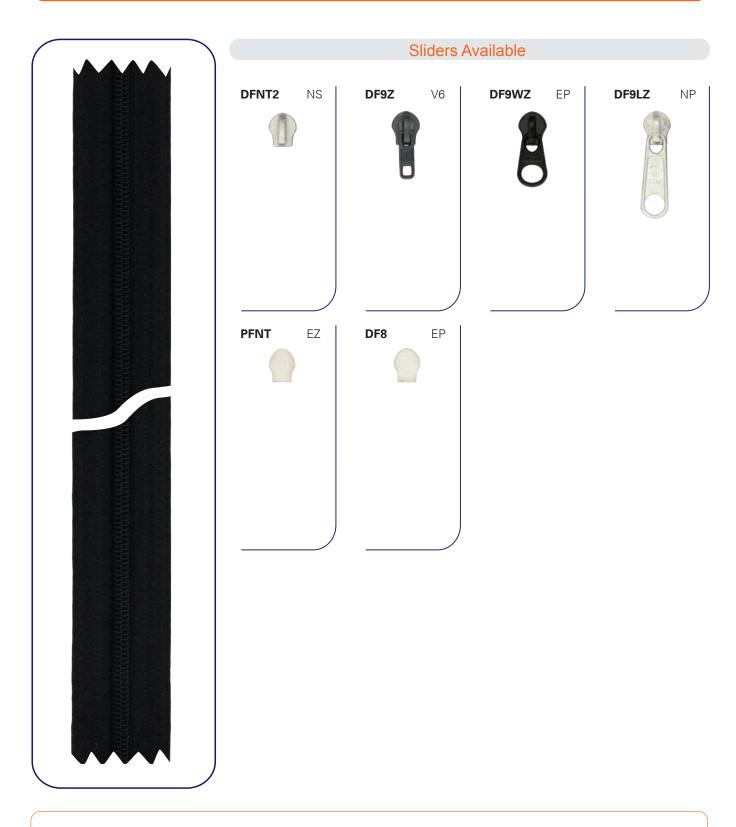




# Zippers for Luggage and Home Furnishing




# No:3 FRF Chain and Sliders






# No:5 RCF Chain and Sliders








# No:8 RCF Chain and Sliders





# No:10 RCF Chain and Sliders





# VISLON® Zippers



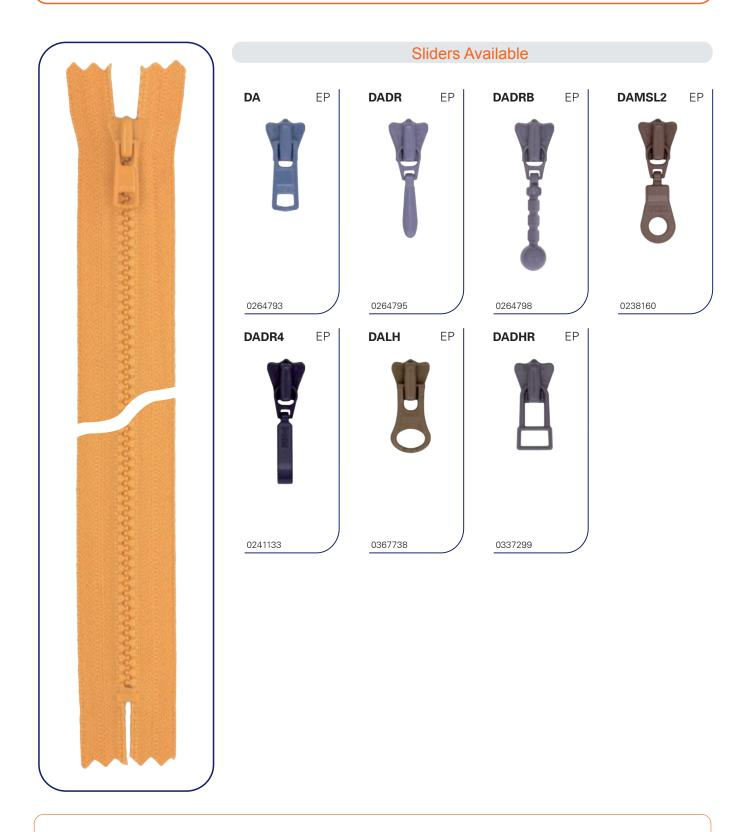
# **VISLON<sup>®</sup>** Injection Molded Zippers

Below teeth colours are applicable for all Injection-molded zipper types shown				
Sample	Description	Code		
~~~~~~~~~~~~~~~~~~~~~~~~~~~~~~~~~~~~~~	DTM	VS		
	Antique Brass	VSMB		
	Antique Black	VSMJ		
***************************************	Antique Silver	VSMR		
	Silver	VSMV		
************************************	Combi Type	VS		



Code	Type Function		Size
VSC - 3	VS	С	3
	Injection Molded	Closed	4.70 mm

# No:3 VISLON® Injection-Molded Zippers





Code	Type Function		Size	
VSOR - 3	VS	OR	3	
	Injection Molded	Open	4.70 mm	

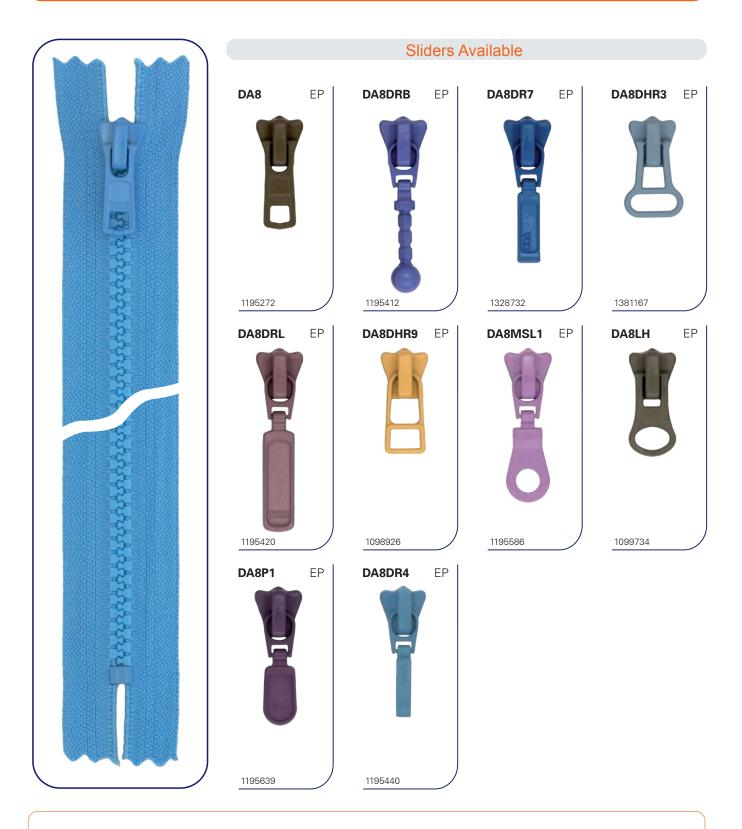
# No:3 VISLON<sup>®</sup> Injection-Molded Zippers

			SI	iders Av	ailable			
N. B. MANNA	DA	EP	DADR	EP	DADRB	EP	DAMSL2	EP
ŝ	0355572		0358272		0358275		0358278	
ŝ	DADR4	EP	DALH	EP	DADHR	EP	DU	EP
	¥							
- E	0358273		0429168		0402554		1228739	



Code	Type Function		Size	
VSC - 5	VS	С	5	
	Injection Molded	Closed	5.70 mm	

# No:5 VISLON® Injection-Molded Zippers





Code	Туре	Function	Size	
VSOR - 5	VS	OR	5	
	Injection Molded	Open	5.70 mm	


# No:5 VISLON® Injection-Molded Zippers





Code	Туре	Function	Size	
VSMR - 5	VS	MR	5	
	Injection Molded	2-Way	5.70 mm	

### No:5 VISLON<sup>®</sup> Injection-Molded 2-Way Zippers





# **Sliders for Pull-Tab Attachment**



#### Sliders for Pull-Tab Attachment

DACR7

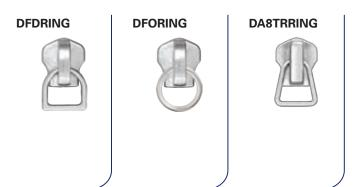









### **Ring Pullers**



#### **Non-lock Sliders**





Global Business Park, 3rd Floor, Tower-A, Mehrauli-Gurgaon Road, Gurgaon - 122002, Haryana, India Tel: +91-0124-3924800 Fax: +91-0124-3924898 info@ykkindia.com www.ykkindia.com

"YKK" and the combined mark of "YKK Little Parts. Big Difference." are registered trademarks of YKK CORPORATION in Japan and other countries/regions. Designed by ISPLASH INDIA